Si Abrupt Tuning Varactor Diode

Rev. V8

МАСОМ

Features

- Surface Mount Plastic Package: SOT-23
- SPC Process for Superior C vs. V and Q vs. V • Repeatability
- Lead free and RoHS Compliant *

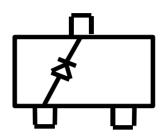
Description

The MAVR-0454xx Series is a highly repeatable, UHCVD/ion-implanted, abrupt silicon tuning varactor in a cost effective surface mount package. This series of varactors is designed for general purpose tuning in the HF to UHF frequency bands. It is efficient for wide tuning across a 0-30 V range. These diodes are offered with 100% matte Sn plating.

Application

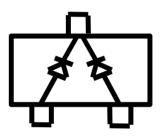
Ordering Information

The MAVR-0454xx Series tuning varactors are useful for tuning applications in the HF through UHF ranges. Applications include VCO's and voltage tuned filters in radios, cable TV tuners and test instruments where low cost and excellent lot to lot repeatability are critical.



SOT-23 Single Configuration

SOT-23 Common Cathode Configuration



Part #	Configuration	Package Cp (pF)	Package Ls (nH)
MAVR-045436-0287AT	Single	0.12	1.3
MAVR-045438-0287AT	Single	0.12	1.3
MAVR-045440-0287AT	Single	0.12	1.3
MAVR-045441-0287AT	Single	0.12	1.3
MAVR-045446-0287AT	Single	0.12	1.3
MAVR-045436-0287FT	Common Cathode	0.12	1.3
MAVR-045438-0287FT	Common Cathode	0.12	1.3
MAVR-045440-0287FT	Common Cathode	0.12	1.3
MAVR-045441-0287FT	Common Cathode	0.12	1.3

* Restrictions on Hazardous Substances, European Union Directive 2011/65/EU.

M/A-COM Technology Solutions Inc. (MACOM) and its affiliates reserve the right to make changes to the product(s) or information contained herein without notice. Visit <u>www.macom.com</u> for additional data sheets and product information.

1

MAVR-0454xx Series



Si Abrupt Tuning Varactor Diode

Rev. V8

Electrical Specifications @ T_A = +25°C

Breakdown Voltage @ I_R = 10 μ A, V_b = 30 V Minimum Reverse Leakage Current @ V_R =24 V, I_R = 100 nA Maximum

	С _т ² (рF)			Capacitance Ratio	Q Minimum
Part # ¹	V _R = 4 V		C _T 0 V / C _T 30 V	V_R = 4 V	
	Min.	Nom.	Max.	Тур.	Min.
MAVR-045436-0287AT MAVR-045436-0287FT	4.23	4.7	5.17	4.5	1800
MAVR-045438-0287AT MAVR-045438-0287FT	6.12	6.8	7.48	4.5	1600
MAVR-045440-0287AT MAVR-045440-0287FT	9	10	11	4.5	1300
MAVR-045441-0287AT MAVR-045441-0287FT	10.8	12	13.2	4.6	1200
MAVR-045446-0287AT	29.7	33	36.3	4.7	750

1. The suffix defines package style, configuration and packaging information. Contact representative for complete part identification.

2. Capacitance @ 1 MHz

Absolute Maximum Ratings^{3,4} @ T_A=+25°C (Unless Otherwise Noted)

Parameter	Absolute Maximum	
Reverse Voltage	30 V	
Forward Current	50 mA	
Operating Temperature	-55°C to +125°C	
Storage Temperature	-55°C to +125°C	

3. Operation of this device above any one of these parameters may cause permanent damage.

4. Please refer to application note M538 for surface mounting instructions.

²

M/A-COM Technology Solutions Inc. (MACOM) and its affiliates reserve the right to make changes to the product(s) or information contained herein without notice. Visit <u>www.macom.com</u> for additional data sheets and product information.

MAVR-0454xx Series

Si Abrupt Tuning Varactor Diode

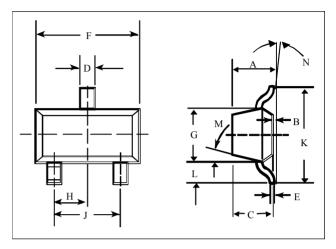
Mounting Information

The illustration indicates the recommended mounting pad configuration for the SOT-23 packages. Solder paste containing flux should be screened onto the pads to a thickness of 0.005 - 0.007 inches. The plastic package is placed in position, firmly adhering to the solder paste.

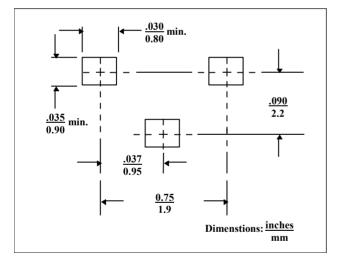
Permanent attachment is performed by a reflow soldering procedure during which the tab temperature does not exceed +275°C and the body temperature does not exceed +250°C, for standard models and +260°C for the RoHS compliant devices.

Please refer to Application Note M538 for surface mounting instructions.

SOT-23 (Case Style 287)



SOT-23



DIM.	INCHES		MILLIMETERS		
	Min.	Max.	Min.	Max.	
А	3⁄4	0.048	3/4	1.22	
В	3⁄4	0.008	3⁄4	0.20	
С	3⁄4	0.040	3⁄4	1.00	
D	0.013	0.020	0.35	0.50	
Е	0.003	0.006	0.08	0.15	
F	0.110	0.119	2.80	3.00	
G	0.047	0.056	1.20	1.40	
Н	0.037 typical		0.95 typical		
J	0.075 typical		1.90 typical		
К	3⁄4	0.103	3⁄4	2.60	
L	3⁄4	0.024	3⁄4	0.60	
DIM.	GRADIENT				
М	10° max.				
Ν	2°				

Rev. V8

MACOM

M/A-COM Technology Solutions Inc. (MACOM) and its affiliates reserve the right to make changes to the product(s) or information contained herein without notice. Visit www.macom.com for additional data sheets and product information.

MAVR-0454xx Series

Si Abrupt Tuning Varactor Diode



Rev. V8

M/A-COM Technology Solutions Inc. All rights reserved.

Information in this document is provided in connection with M/A-COM Technology Solutions Inc ("MACOM") products. These materials are provided by MACOM as a service to its customers and may be used for informational purposes only. Except as provided in MACOM's Terms and Conditions of Sale for such products or in any separate agreement related to this document, MACOM assumes no liability whatsoever. MACOM assumes no responsibility for errors or omissions in these materials. MACOM may make changes to specifications and product descriptions at any time, without notice. MACOM makes no commitment to update the information and shall have no responsibility whatsoever for conflicts or incompatibilities arising from future changes to its specifications and product descriptions. No license, express or implied, by estoppels or otherwise, to any intellectual property rights is granted by this document.

THESE MATERIALS ARE PROVIDED "AS IS" WITHOUT WARRANTY OF ANY KIND, EITHER EXPRESS OR IMPLIED, RELATING TO SALE AND/OR USE OF MACOM PRODUCTS INCLUDING LIABILITY OR WARRANTIES RELATING TO FITNESS FOR A PARTICULAR PURPOSE, CONSEQUENTIAL OR INCIDENTAL DAMAGES, MERCHANTABILITY, OR INFRINGEMENT OF ANY PATENT, COPYRIGHT OR OTHER INTELLECTUAL PROPERTY RIGHT. MACOM FURTHER DOES NOT WARRANT THE ACCURACY OR COMPLETENESS OF THE INFORMATION, TEXT, GRAPHICS OR OTHER ITEMS CONTAINED WITHIN THESE MATERIALS. MACOM SHALL NOT BE LIABLE FOR ANY SPECIAL, INDIRECT, INCIDENTAL, OR CONSEQUENTIAL DAMAGES, INCLUDING WITHOUT LIMITATION, LOST REVENUES OR LOST PROFITS, WHICH MAY RESULT FROM THE USE OF THESE MATERIALS.

MACOM products are not intended for use in medical, lifesaving or life sustaining applications. MACOM customers using or selling MACOM products for use in such applications do so at their own risk and agree to fully indemnify MACOM for any damages resulting from such improper use or sale.

⁴

M/A-COM Technology Solutions Inc. (MACOM) and its affiliates reserve the right to make changes to the product(s) or information contained herein without notice. Visit www.macom.com for additional data sheets and product information.